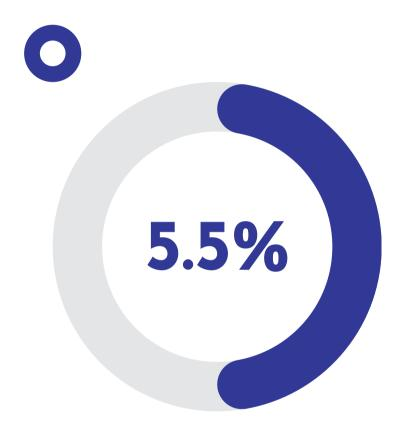
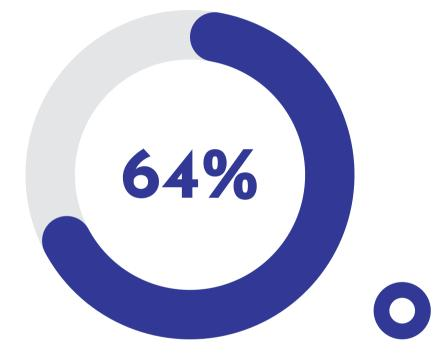
# **LMIUPDATE** 2023-10-11



# **QUICK STATS**





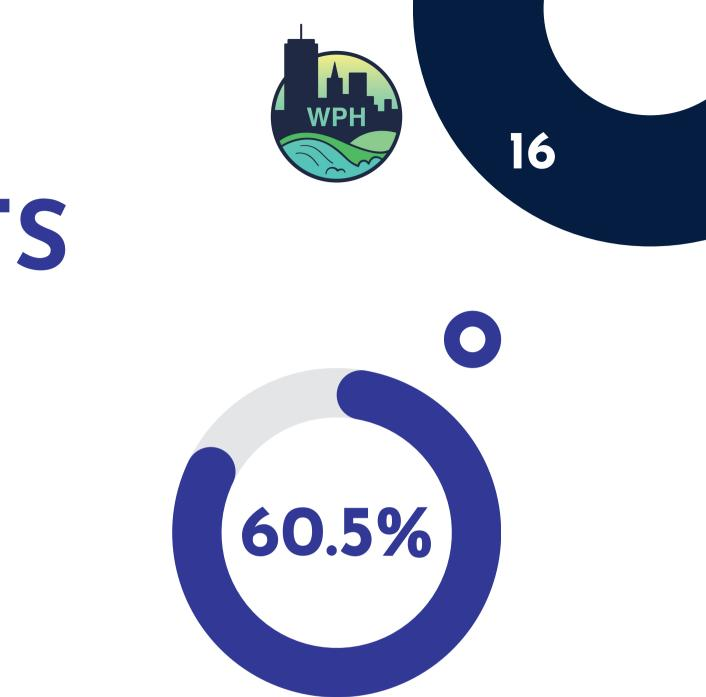
### **Unemployment Rate** Hamilton's unemployment rate

went up by 0.2% in Sept

**Participation Rate** 

The participation rate was the same





### **Employment Rate**

The employment rate was the same



### 500,000 **UN/EMPLOYMENT**

400,000

For September, the Hamilton region saw a decline in the labour force and increase in unemployment.

200,000



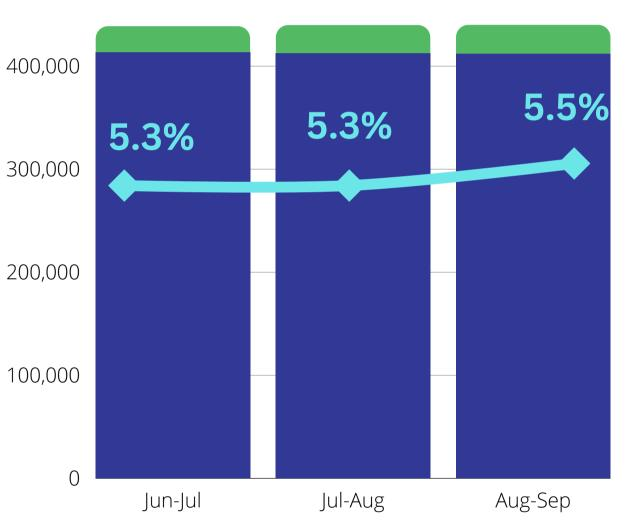
+700 unemployed persons in Sept 2023

100,000





### 15





**Declines** in the youth labour force as more youths exit out of labour force and back into schooling/training.





14.5%

# INDUSTRIES

# **Top 3 Growing Industries in Ontario**

#### **Educational Services**



**Health Care** 







# 14

#### Transportation




# INDUSTRIES

# **Top 3 Declining Industries in Ontario**

#### Info, Culture, Rec



#### Wholesale Trade







# 14

#### **Finance**, **Insurance**

