

HIGHLIGHTS JOB POSTINGS BY THE NUMBERS — # OF DAYS POSTED — AVERAGE MEDIAN 9,048 5,137 2,207 28 23.9 21

REPORT BUILDER The default filter selection below will show all job demand data for the month. You can use the filters to create a customized report for the purpose of understanding a subset of the data. **OCCUPATION FILTERS** SKILL TYPE NAME / 1-DIGIT NOC MAJOR GROUP / 2-DIGIT NOC MINOR GROUP / 3-DIGIT NOC UNIT GROUP / 4-DIGIT NOC SKILL LEVEL **JOB TYPE OTHER FILTERS** JOB DURATION COMMUNITY ADDITIONAL LANGUAGE CITY SPECIFIC JOB TAGS JOB BOARD

NOC = National Occupation Classification | NAICS = North American Industry Classification System

Page 1 of 13

Source:

Job posting data is collected by Workforce Planning Hamilton from job boards and employer websites that recruit candidates in the Hamilton Region.







This Employment Ontario service is funded in part by the Government of Canada and the Government of Ontario.

Ce service Emploi Ontario est financé en partie par le gouvernement du Canada et le gouvernement de l'Ontario.

Page 2 of 13



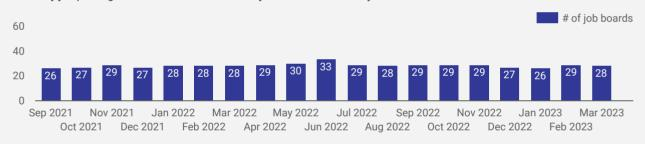
How many job postings were active for at least 1 day this month?



NOTE: This graph cannot be filtered using the controls on the cover page

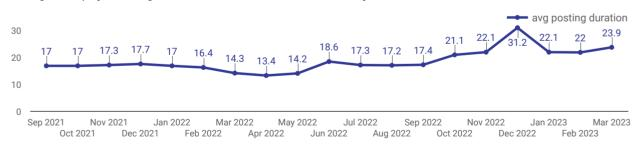
NUMBER OF ACTIVE JOB BOARDS

How many job postings were active for at least 1 day this month on these job boards?



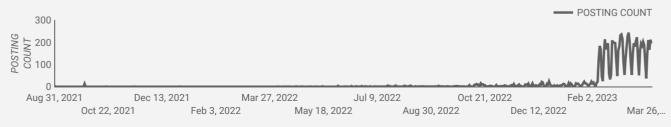
AVG & MEDIAN POSTING LENGTH BY DAYS

How long are employers having to recruit for to find candidates to fill their job vacancies?



POST DATE TIMELINE FOR THIS MONTH'S ACTIVE JOB POSTINGS

How many job postings were active for at least 1 day this month?



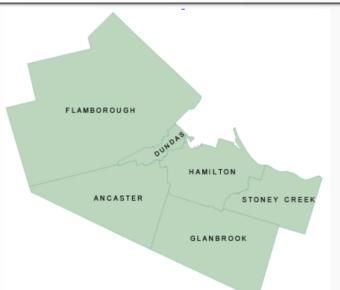
Who is hiring and what occupations are being recruited?

Page 3 of 13

JOB POSTINGS BY COMMUNITY

How many job postings were active for at least 1 day this month?

	COMMUNITY	POSTING COUNT •	AVG POSTING LENGTH IN DAYS	MEDIAN POSTING LENGTH IN DAYS
1.	Hamilton	7,203	24.3	21
2.	Stoney Creek	815	22.1	21
3.	Ancaster	519	22.1	21
4.	Dundas	300	23.7	21
5.	Flamborough	209	20.1	21
	Grand total	9,046	23.9	21



JOB TYPE

Full-time vs Part-time



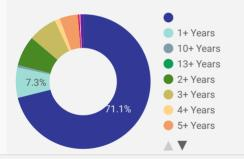
JOB DURATION

Permanency of jobs posted



JOB EXPERIENCE

Job Postings by Experience Level Required



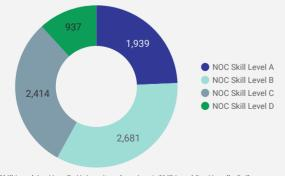
JOB POSTINGS BY JOB CATEGORY

What broad occupational category is being recruited?



JOB POSTINGS BY SKILL LEVEL

What education do occupations typically require?



Skill Level A = Usually University education | Skill Level B = Usually College education or Apprenticeship training | Skill Level C = Usually Secondary education or occupation-specific training | Skill Level D = Usually on-the-job training

Who is hiring and what occupations are being recruited?

Page 4 of 13

TOP HIRING EMPLOYERS & AGENCIES

Who is hiring?

	COMPANY	COMMUNITY	POSTINGS COUNT •	AVG POSTING LENGTH IN DAYS	MEDIAN POSTING LENGTH IN DAYS
1.	Hamilton Health Sciences	Hamilton	624	51.6	42
2.	McMaster University - Hamilton, ON	Hamilton	574	20.3	21
3.	St Joseph's Healthcare Hamilton	Hamilton	215	18.6	21
4.	City of Hamilton	Hamilton	161	21.6	21
5.	Kijiji	Hamilton	80	15.0	15
6.	Randstad	Ancaster	79	32.4	21
7.	Mohawk College	Hamilton	62	11.4	6
8.	Aerotek	Hamilton	52	19.3	21
9.	Stantec	Stoney Creek	52	14.9	14
10.	Home Depot	Hamilton	49	15.8	15
11.	Scotiabank	Hamilton	48	17.4	14
12.	Tim Hortons	Hamilton	48	20.4	21
13.	American Iron and Metal Recycling	Hamilton	47	22.8	21
14.	Randstad	Hamilton	46	27.8	21
15.	Great Clips	Hamilton	44	8.2	3
16.	Carmen's Group	Hamilton	44	24.5	21
17.	Hamilton-Wentworth District School Board	Hamilton	44	16.5	5
18.	Metro	Hamilton	43	25.5	20
19.	Oakridge Group Inc.	Hamilton	42	18.6	21
20.	YMCA Hamilton Burlington Brantford	Hamilton	41	20.6	21
21.	Shoppers Drug Mart	Hamilton	39	15.8	14
22.	Compass Group Canada	Hamilton	38	19.1	21
23.	Rona	Hamilton	36	20.9	21
24.	Lowe's	Hamilton	34	18.8	21
25.	Victorian Order of Nurses / VON	Hamilton	33	56.3	25
26.	Wesley	Hamilton	29	20.9	21
27.	Rona	Flamborough	29	19.8	21
28.	Thrive Group	Hamilton	27	17.9	21
29.	Canadian Tire Corporation Limited	Hamilton	27	20.5	21
30.	Aspire Bakeries	Ancaster	26	21.0	21
31.	Stanles	Hamilton	26	16.9	14 / 2480 >



Who is hiring and what occupations are being recruited?

Page 5 of 13

TOP HOURLY WAGES IN JOB POSTINGS

What are employers willing to pay to find the perfect candidate?

of Minimum Wage Job Postings

235

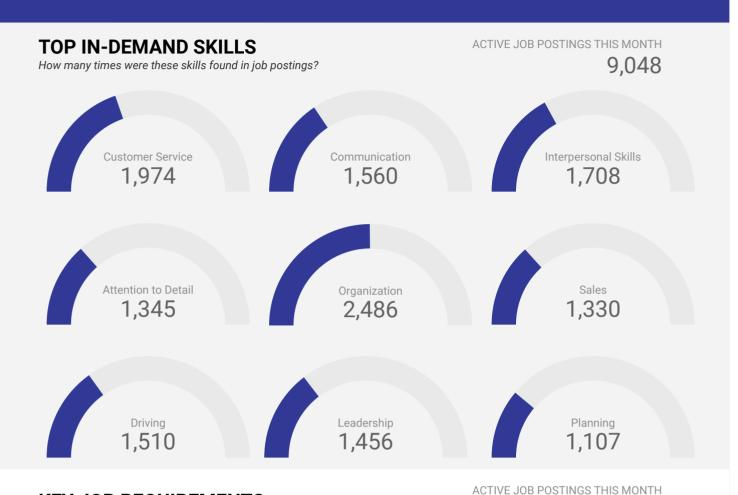
	JOB TITLE	COMPANY	LOCATION	HOURLY WAGE +
1.	Certified Nutritionist & Dietitian	Circle Studios	Hamilton	150
2.	Osteopath / Manual Practitioner	Circle Studios	Hamilton	140
3.	Reiki Practitioner	Circle Studios	Hamilton	120
4.	Registered Social Worker	Circle Studios	Hamilton	120
5.	Traditional Chinese Medicine & Acupuncture Practitioner	Circle Studios	Hamilton	120
6.	Speech And Language Therapist	The MomMe Clinic	Hamilton	105
7.	Director, Corporate Facilities And Energy Management	City of Hamilton	Hamilton	102
8.	Hr Generalist	Acara Solutions	Hamilton	100
9.	Board Certified Behaviour Analyst (bcba)	Teach Me My Way Services	Hamilton	100
10.	Clinical Psychologist	The MomMe Clinic	Hamilton	100
11.	Speech-language Pathologist	Mountain Speech Language Services	Stoney Creek	100
12.	Speech Language Pathologist Assistant	Speech Associates	Hamilton	100
				1 - 100 / 2591 🔇 🗦

TOP SALARIES IN JOB POSTINGS

What are employers willing to pay to find the perfect candidate?

	JOB TITLE	COMPANY	LOCATION	ANNUAL SALARY +
1.	Real Estate Agent	Michael St. Jean Realty	Hamilton	350,000
2.	Real Estate Sales Representative	Michael St. Jean Realty	Hamilton	350,000
3.	Associate Dentist	Monarch Dentistry	Stoney Creek	346,674
4.	Associate Dentist	Charlton Dentistry	Hamilton	340,277
5.	Overnight Emergency Veterinarian	HAMILTON REGION EMERGENCY VET CLINIC	Hamilton	225,000
6.	Az Owner Operator	Lp Services	Hamilton	208,000
7.	Chief Operating Officer (COO) / Integrator	Canadian Metal Buildings	Stoney Creek	205,799
8.	Ceo (chief Executive Officer)	Spirit Staffing Omega	Hamilton	200,000
9.	Window And Door Sales Person	Brookstone Windows & Doors	Hamilton	195,000
10.	Associate Dentist	Confidential	Hamilton	186,028
11.	Dean, Mckeil School Of Business, Creative Industries, Liberal	Mohawk College	Hamilton	175,137
				1-100/3112 < >

Page 6 of 13



KEY JOB REQUIREMENTS

How often are these requirements desired in job postings?



Driver's License

181



First Aid

416



Regular Access to a Vehicle

291



Criminal Record Check

9,048

427



Microsoft Office

557



Food Safety

169

Who is hiring and what occupations are being recruited?

Page 7 of 13

JOB POSTINGS BY SKILL LEVEL, FREQUENCY, & DURATION

What jobs are in-demand and/or hard to fill?

	4 DIGIT NOC	4 DIGIT NOC NAME	SKILL LEVEL	POSTING COUNT *	AVG POSTING LENGTH IN DAYS	MEDIAN POSTING LENGTH IN DAYS
1.	6421	Retail salespersons	NOC Skill Level C	480	21.1	21
2.	7511	Transport truck drivers	NOC Skill Level C	254	20.6	21
3.	6711	Food counter attendants, kitchen helpers and related support occupations	NOC Skill Level D	247	21.1	21
4.	3012	Registered nurses and registered psychiatric nurses	NOC Skill Level A	213	33.6	21
5.	6322	Cooks	NOC Skill Level B	211	29.5	21
6.	4011	University professors and lecturers	NOC Skill Level A	208	24.9	21
7.	7452	Material handlers	NOC Skill Level C	189	23.1	21
8.	1241	Administrative assistants	NOC Skill Level B	176	22.7	21
9.	4412	Home support workers, housekeepers and related occupations	NOC Skill Level C	161	20.4	21
10.	0621	Retail and wholesale trade managers	NOC Skill Level A	155	19.3	21
11.	4212	Social and community service workers	NOC Skill Level B	154	22.9	21
12.	6552	Other customer and information services representatives	NOC Skill Level C	140	20.4	21
13.	7321	Automotive service technicians, truck and bus mechanics and mechanical repairers	NOC Skill Level B	119	20.8	21
14.	1221	Administrative officers	NOC Skill Level B	110	23.8	21
15.	6311	Food service supervisors	NOC Skill Level B	105	56.0	21
16.	1414	Receptionists	NOC Skill Level C	101	20.8	21
17.	6622	Store shelf stockers, clerks and order fillers	NOC Skill Level D	94	18.3	21
18.	3233	Licensed practical nurses	NOC Skill Level B	89	19.9	21
19.	7611	Construction trades helpers and labourers	NOC Skill Level D	88	20.4	21
20.	9619	Other labourers in processing, manufacturing and utilities	NOC Skill Level D	83	22.6	21
21.	6541	Security guards and related security service occupations	NOC Skill Level C	83	22.9	21
22.	6731	Light duty cleaners	NOC Skill Level D	77	19.8	21
23.	6611	Cashiers	NOC Skill Level D	77	17.3	21
24.	6513	Food and beverage servers	NOC Skill Level C	76	22.9	21
25.	6211	Retail sales supervisors	NOC Skill Level B	71	31.7	21
26.	0631	Restaurant and food service managers	NOC Skill Level A	68	19.4	21
27.	1243	Medical administrative assistants	NOC Skill Level B	67	24.3	21
28.	1311	Accounting technicians and bookkeepers	NOC Skill Level B	63	29.8	21
29.	1123	Professional occupations in advertising, marketing and public	NOC Skill Level A	63	27.5	21
		налине			1 - 50 / 369	< >

Who is hiring and what occupations are being recruited?

Page 8 of 13

JOB POSTINGS BY 3-DIGIT NATIONAL OCCUPATION CLASSIFICATION

What jobs are hard to fill and/or in-demand?

	3 DIGIT NOC	3 DIGIT NOC NAME	SKILL LEVEL	POSTING COUNT •	AVG POSTING LENGTH IN DAYS	MEDIAN POSTING LENGTH IN DAYS
1.	642	Retail salespersons	NOC Skill Level C	480	21.1	21
2.	751	Motor vehicle and transit drivers	NOC Skill Level C	335	21.0	21
3.	124	Office administrative assistants - general, legal and medical	NOC Skill Level B	261	23.0	21
4.	421	Paraprofessional occupations in legal, social, community and education services	NOC Skill Level B	251	23.8	21
5.	632	Chefs and cooks	NOC Skill Level B	249	30.5	21
6.	671	Food counter attendants, kitchen helpers and related support occupations	NOC Skill Level D	247	21.1	21
7.	401	University professors and post-secondary assistants	NOC Skill Level A	245	24.3	21
8.	301	Professional occupations in nursing	NOC Skill Level A	223	33.3	21
9.	745	Longshore workers and material handlers	NOC Skill Level C	189	23.1	21
10.	122	Administrative and regulatory occupations	NOC Skill Level B	186	22.3	21
11.	441	Home care providers and educational support occupations	NOC Skill Level C	176	20.5	21
12.	673	Cleaners	NOC Skill Level D	159	20.4	21
13.	062	Retail and wholesale trade managers	NOC Skill Level A	155	19.3	21
14.	341	Assisting occupations in support of health services	NOC Skill Level C	153	25.4	21
15.	961	Labourers in processing, manufacturing and utilities	NOC Skill Level D	150	23.8	21
16.	655	Customer and information services representatives	NOC Skill Level C	145	20.3	21
17.	141	General office workers	NOC Skill Level C	140	23.2	21
18.	111	Auditors, accountants and investment professionals	NOC Skill Level A	139	18.4	21
19.	732	Automotive service technicians	NOC Skill Level B	139	23.0	21
20.	323	Other technical occupations in health care	NOC Skill Level B	138	25.1	21
21.	651	Occupations in food and beverage service	NOC Skill Level C	127	22.5	21
22.	321	Medical technologists and technicians (except dental health)	NOC Skill Level B	123	30.1	21
23.	631	Service supervisors	NOC Skill Level B	118	49.2	21
24.	152	Supply chain logistics, tracking and scheduling co-ordination occupations	NOC Skill Level C	114	20.4	21
25.	662	Other sales support and related occupations	NOC Skill Level D	114	18.6	21
26.	011	Senior managers - construction, transportation, production and utilities	NOC Skill Level A	110	18.0	21
27.	731	Machinery and transportation equipment mechanics (except motor vehicles)	NOC Skill Level B	105	24.7	21
28.	112	Human resources and business service professionals	NOC Skill Level A	105	24.9	21
					1 - 50 / 128	< >

Who is hiring and what occupations are being recruited?

Page 9 of 13

JOB POSTINGS BY 2-DIGIT NATIONAL OCCUPATION CLASSIFICATION

What jobs are hard to fill and/or in-demand?

	2 DIGIT NOC	2 DIGIT NOC NAME	SKILL LEVEL	POSTING COUNT +	AVG POSTING LENGTH IN DAYS	MEDIAN POSTING LENGTH IN DAYS
1.	63	Service supervisors and specialized service occupations	NOC Skill Level B	502	29.2	21
2.	64	Sales representatives and salespersons - wholesale and retail trade	NOC Skill Level C	500	21.0	21
3.	12	Administrative and financial supervisors and administrative occupations	NOC Skill Level B	499	22.7	21
4.	67	Service support and other service occupations, n.e.c.	NOC Skill Level D	420	20.8	21
5.	65	Service representatives and other customer and personal services occupations	NOC Skill Level C	413	21.8	21
6.	75	Transport and heavy equipment operation and related maintenance occupations	NOC Skill Level C	405	21.5	21
7.	40	Professional occupations in education services	NOC Skill Level A	301	22.3	21
8.	32	Technical occupations in health	NOC Skill Level B	281	27.2	21
9.	73	Maintenance and equipment operation trades	NOC Skill Level B	272	25.8	21
10.	72	Industrial, electrical and construction trades	NOC Skill Level B	272	22.1	21
11.	14	Office support occupations	NOC Skill Level C	261	21.7	21
12.	06	Middle management occupations in retail and wholesale trade and customer services	NOC Skill Level A	257	19.3	21
13.	42	Paraprofessional occupations in legal, social, community and education services	NOC Skill Level B	251	23.8	21
14.	11	Professional occupations in business and finance	NOC Skill Level A	244	20.6	21
15.	74	Other installers, repairers and servicers and material handlers	NOC Skill Level C	239	22.4	21
16.	30	Professional occupations in nursing	NOC Skill Level A	223	33.3	21
17.	22	Technical occupations related to natural and applied sciences	NOC Skill Level B	218	22.7	21
18.	31	Professional occupations in health (except nursing)	NOC Skill Level A	205	25.5	21
19.	66	Sales support occupations	NOC Skill Level D	191	18.1	21
20.	44	Care providers and educational, legal and public protection support occupations	NOC Skill Level C	183	20.5	21
21.	62	Retail sales supervisors and specialized sales occupations	NOC Skill Level B	166	23.3	21
22.	41	Professional occupations in law and social, community and government services	NOC Skill Level A	161	25.0	21
23.	34	Assisting occupations in support of health services	NOC Skill Level C	153	25.4	21
24.	21	Professional occupations in natural and applied sciences	NOC Skill Level A	153	26.3	21
25.	96	Labourers in processing, manufacturing and utilities	NOC Skill Level D	150	23.8	21
26.	01	Senior managers - construction, transportation, production and utilities	NOC Skill Level A	149	18.7	21
27.	15	Distribution, tracking and scheduling co-ordination occupations	NOC Skill Level C	124	20.4	21
					1 - 46 / 46	(



Who is hiring and what occupations are being recruited?

Page 10 of 13

MULTILINGUAL JOB POSTINGS BY THE NUMBERS -

ACTIVE POSTINGS NEW POSTINGS COMPANIES JOB LANGUAGES

1,485 0 593 10

OF DAYS POSTED

AVERAGE MEDIAN 21

MULTILINGUAL JOB POSTINGS BY SKILL LEVEL

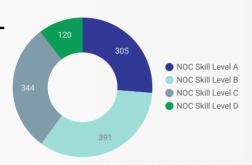
What language skills are employers looking for by occupational skill level?

305 Skill Level A - Management/ Professional Occupations usually requiring University

391 Skill Level B - Usually college education or apprenticeship training

344 Skill Level C - Usually secondary education or occupation-specific training

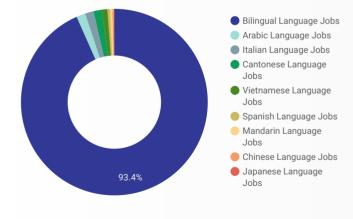
120 Skill Level D - Usually on-the-job training



LANGUAGES	NOC Skill Level D	NOC Skill Level A	NOC Skill Level C	NOC Skill Level B
Bilingual Lang	107	287	323	361
Italian Langu	4	4	6	7
Cantonese La	3	3	6	5
Arabic Langu	1	7	1	8
Vietnamese L	4		4	5
Chinese Lang		3		1
Mandarin Lan	11		اد	

LANGUAGE SKILLS BREAKDOWN

Which kinds of language skills do employers seek?



	LANGUAGES	POSTING COUNT •
1.	Bilingual Language Jobs	1,396
2.	Italian Language Jobs	23
3.	Arabic Language Jobs	19
4.	Cantonese Language Jobs	18
5.	Vietnamese Language Jobs	14
6.	Spanish Language Jobs	5
7.	Mandarin Language Jobs	4
		1-0/0





Who is hiring and what occupations are being recruited?

Page 11 of 13

LANGUAGE SKILLS BEING RECRUITED BY JOB CATEGORY

What language skills are sought by 1-Digit NOC?

BROAD OCCUPATIONAL CATEGORY	Bilingual	Italian La	Cantones	Arabic La	Vietname	Chinese	Grand total
Business, finance and administration occup	178		2	2		2	187
Health occupations	197		1	1	1	1	201
Management occupations	72	4	3	2		1	82
Natural and applied sciences and related o	49						50
Natural resources, agriculture and related p	12						12
Occupations in art, culture, recreation and s	21						22
Occupations in education, law and social, c	132			11	4		148
Occupations in manufacturing and utilities	28				4		32
Sales and service occupations	230	17	11	1	4		266
Trades, transport and equipment operators	159						160
Grand total	1,078	21	17	17	13	4	1,160

MULTILINGUAL JOB POSTINGS BY COMMUNITY

What language skills are sought by community?

	COMMUNITY	JOB LANGUAGES *	AVG POSTING LENGTH IN DAYS	MEDIAN POSTING LENGTH IN DAYS
1.	Hamilton	1,252	36.9	21
2.	Stoney Creek	98	20.9	21
3.	Ancaster	59	20.8	21
4.	Dundas	43	21.5	21
5.	Flamborough	33	20.3	21
	Grand total	1,485	34.4	21



LANGUAGE DEMAND BY JOB

What language skills are sought by 4-Digit NOC?

	4 DIGIT NOC NAME	POSTINGS •
1.	Registered nurses and registered psychiatric	63
2.	Retail salespersons	60
3.	Social and community service workers	43
4.	Food counter attendants, kitchen helpers an	37
5.	Other customer and information services rep	32
6.	Cooks	26
7.	Home support workers, housekeepers and re	25
8.	Material handlers	24
9.	Receptionists	23
10.	Administrative assistants	22
11.	Administrative officers	21
12.	Retail and wholesale trade managers	19
13.	Other labourers in processing, manufacturing	18
14.	Transport truck drivers	17
15.	Nurse aides, orderlies and patient service as	16
16.	Professional occupations in advertising, mar	16
17.	Food and beverage servers	14
18.	Medical administrative assistants	14
19.	Automotive service technicians, truck and bu	14
20.	Restaurant and food service managers	14
21.	Construction trades helpers and labourers	13
22.	Accounting and related clerks	12
23.	Financial managers	10
24.	Allied primary health practitioners	10
25.	General office support workers	10
26.	Landscaping and grounds maintenance labo	10
27.	Other assisting occupations in support of he	9
28.	Human resources professionals	9
29.	Medical sonographers	9
30.	Medical radiation technologists	9
31.	Respiratory therapists, clinical perfusionists	9
32.	Dental assistants	9
	1 - 100 / 214	· ()

MULTILINGUAL HIRING EMPLOYERS

Which employers are seeking multilingual candidates?

	COMPANY	POSTINGS +
1.	Hamilton Health Sciences	456
2.	YWCA Hamilton	25
3.	Triple M Metal	15
4.	Lynwood Charlton Centre	11
5.	The Source	11
6.	Expert Staffing Solutions	10
7.	Wesley	10
8.	Canwork Staffing Inc	10
9.	McMaster University - Hamilton, ON	10
10.	Confidential	9
11.	Adventec Manufacturing Inc.	9
12.	CBI Health	9
13.	Victorian Order of Nurses / VON	8
14.	Rygiel Supports For Community Living	7
15.	The MomMe Clinic	7
16.	Farm Boy Inc.	7
17.	Scotiabank	7
18.	Canadian Mental Health Association, Hamilton Branch	6
19.	Community Living Hamilton	6
20.	Stephenson's Rental Services	6
21.	Zarky's Fine Foods	6
22.	Kelseys Upper James	6
23.	Canadian Tire Ancaster	6
24.	Pearle Hospitality	5
25.	Columbia International College	5
26.	Flynn Canada Ltd.	5
27.	Compass Group Canada	5
28.	Ressam Gardens	5
29.	Collège Boréal	5
30.	AVL Manufacturing Inc.	4
	1 - 50 / 5	94 < >

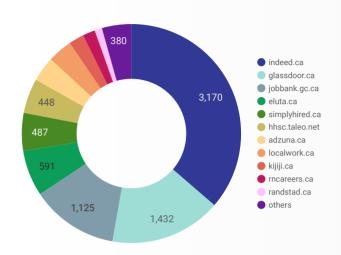


Who is hiring and what occupations are being recruited?

Page 13 of 13

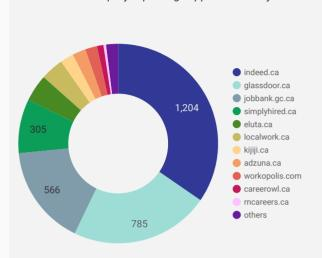
JOB POSTINGS BY JOB BOARD

What share of unique job postings appear on each job board?



COMPANIES BY JOB BOARD

What share of unique job postings appear on each job board?



JOB POSTING DETAILS BY JOB BOARD

How does job posting activity differ by job board?

	JOB BOARD	POSTING COUNT •	AVG POSTING LENGTH IN DAYS	MEDIAN POSTING LENGTH IN DAYS	# OF COMPANIES
1.	indeed.ca	3,170	20.2	21	1,204
2.	glassdoor.ca	1,432	20.9	21	785
3.	jobbank.gc.ca	1,125	34.5	22	566
4.	eluta.ca	591	20.5	21	152
5.	simplyhired.ca	487	20.4	21	305
6.	hhsc.taleo.net	448	64.9	63	1
7.	adzuna.ca	321	14.0	14	75
8.	localwork.ca	317	13.0	6	130
9.	kijiji.ca	196	15.0	15	76
10.	rncareers.ca	159	17.3	14	15
11.	randstad.ca	95	39.1	35	1
12.	workopolis.com	72	146.5	147	67
13.	careerowl.ca	61	131.6	141	36
14.	careerarc.com	59	45.2	22	12
15.	greatsn.com	32	13.5	14	7
16.	jobillico.com	31	27.2	14	12
17.	careerbuilder.ca	28	38.8	28	11
				1 - 28 / 2	8 < >